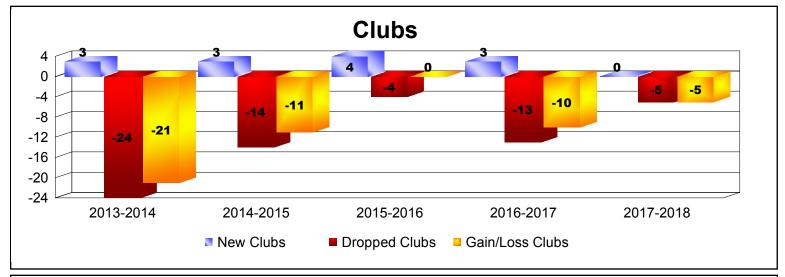
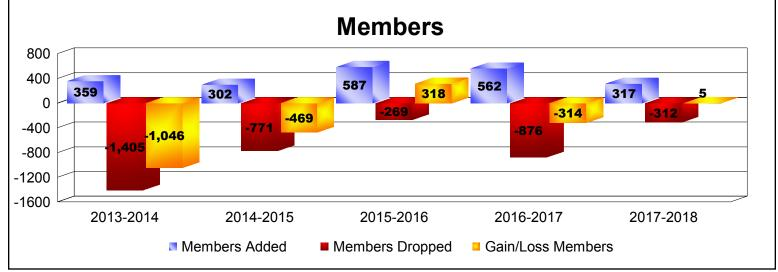
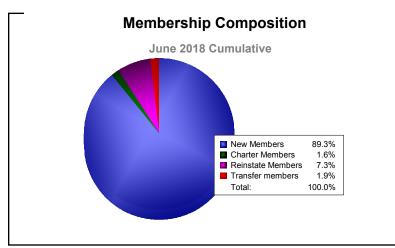
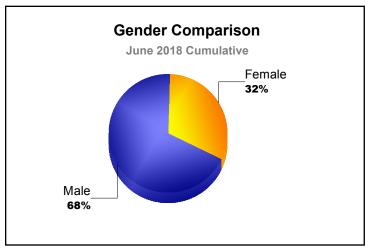
District 321A1 As of June 2018 Cumulative

Year	New Clubs	Dropped Clubs	Gain/ Loss Clubs	New Members	Charter Members	Reinstate Members	Transfer Members	Total Member Added	Total Members Dropped	Gain/ Loss Members
2013-2014	3	-24	-21	178	98	74	9	359	-1405	-1046
2014-2015	3	-14	-11	146	76	65	15	302	-771	-469
2015-2016	4	-4	0	284	157	138	8	587	-269	318
2016-2017	3	-13	-10	244	122	193	3	562	-876	-314
2017-2018	0	-5	-5	283	5	23	6	317	-312	5
Average	3	-12	-9	227	92	99	8	425	-727	-301









MBR0065 Page 1 of 1 8/27/2018 9:23:18AM